## Supercapacitor backup power supply with TPS63802

# TEXAS INSTRUMENTS

A backup power supply is an electrical system that provides emergency power to a load when the main power source fails. An appropriate backup power supply provides instantaneous protection from main power interruptions without glitches, by supplying energy which is stored in backup capacitors or batteries. Such backup power supplies are typically used to protect hardware such as telecommunication equipment, solid-state drives (SSDs), storage systems, industrial equipment, or other electrical equipment, where an unexpected power disruption can cause malfunction or data loss.

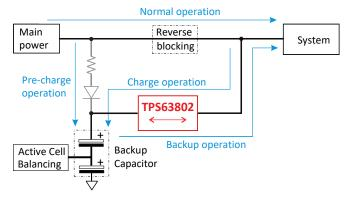


Figure 1. Simplified block diagram

The solution with TPS63802 uses the same principle as the reference design PMP9766. In this application, TPS63802 is used to charge the backup capacitor as long as the main power supply is available. When the main power fails, TPS63802 automatically supplies the system with the stored energy out of the backup capacitor.

The report describes the feasibility of a backup power supply implementation with TPS63802. It also lists the benefits of using TPS63802 over TPS63020. Detailed description and implementation of the circuit used for the measurements can be found in the application report SLVA726.

The simplified block diagram in Figure 1 shows the implementation with TPS63802. This setup was used to perform the following tests with a main power voltage of 3.3 V and a constant load of 0.4 A.

Figure 2 and Figure 3 show the Pre-charging and charging cycle and backup operation.

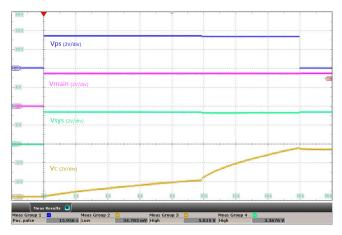


Figure 2. Pre-charging and charging cycle

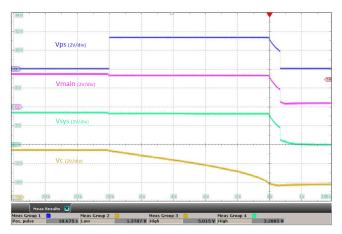


Figure 3. Backup operation

Due to the lower minimum  $V_{\rm IN}$  and higher efficiency of TPS63802, the backup operation time can be improved by 10% compared to TPS63020. Another clear benefit for TPS63802 is the reduced solution size due to 50% smaller package and 3x less minimum output capacitance.

Table 1 summarizes the test results and highlights further benefits of TPS63802.



### Table 1. Device comparison and benefits

Parameter	TPS63020	TPS63802
Solution size	3 mm x 4 mm QFN package COUT 3x 22 μF (0603)	2 mm x 3mm QFN package COUT 1x 22 μF (0603)
VIN range	1.8 V to 5.5 V	1.3 V to 5.5 V
Efficiency	good at high load	good at high load and improved at low load
Charging Time	15.7 s	15.9 s
Backup Time	9.6 s	10.7 s

### 1 Trademarks

All trademarks are the property of their respective owners.

#### IMPORTANT NOTICE AND DISCLAIMER

TI PROVIDES TECHNICAL AND RELIABILITY DATA (INCLUDING DATASHEETS), DESIGN RESOURCES (INCLUDING REFERENCE DESIGNS), APPLICATION OR OTHER DESIGN ADVICE, WEB TOOLS, SAFETY INFORMATION, AND OTHER RESOURCES "AS IS" AND WITH ALL FAULTS, AND DISCLAIMS ALL WARRANTIES, EXPRESS AND IMPLIED, INCLUDING WITHOUT LIMITATION ANY IMPLIED WARRANTIES OF MERCHANTABILITY, FITNESS FOR A PARTICULAR PURPOSE OR NON-INFRINGEMENT OF THIRD PARTY INTELLECTUAL PROPERTY RIGHTS.

These resources are intended for skilled developers designing with TI products. You are solely responsible for (1) selecting the appropriate TI products for your application, (2) designing, validating and testing your application, and (3) ensuring your application meets applicable standards, and any other safety, security, or other requirements. These resources are subject to change without notice. TI grants you permission to use these resources only for development of an application that uses the TI products described in the resource. Other reproduction and display of these resources is prohibited. No license is granted to any other TI intellectual property right or to any third party intellectual property right. TI disclaims responsibility for, and you will fully indemnify TI and its representatives against, any claims, damages, costs, losses, and liabilities arising out of your use of these resources.

TI's products are provided subject to TI's Terms of Sale (<a href="www.ti.com/legal/termsofsale.html">www.ti.com/legal/termsofsale.html</a>) or other applicable terms available either on ti.com or provided in conjunction with such TI products. TI's provision of these resources does not expand or otherwise alter TI's applicable warranties or warranty disclaimers for TI products.

Mailing Address: Texas Instruments, Post Office Box 655303, Dallas, Texas 75265 Copyright © 2019, Texas Instruments Incorporated